

### GEBERIT TYPE 10 REMOTE IR BUTTON FLUSH CONTROLS For Sigma and Omega Concealed Tanks, 2x6 Installations

#### **SPECIFICATIONS**

For remotely mounted touchless or manual flush actuation of single- or dual-flush of Geberit Sigma12cm (2x6) and Omega12cm (2x6) concealed tanks. Units shall have wireless remote setting, operation, and monitoring. All components shall be compliant with applicable codes and product standards.

#### **FEATURES**

- Remote mounted infrared flush actuation
- Interval (hygiene) flush preset and adjustable to purge lines and prevent stagnation and contamination in plumbing dead legs or lightly used rooms or facilities. For example: hotel rooms, weekend homes.
- Retrofitable to existing Geberit Sigma12cm (2x6) and Omega12cm (2x6) concealed tanks without tearing down walls
- · Can be combined with any single- or dualflush Geberit manual actuator plate Sigma01 to Sigma60, Omega20 to Omega60, or cover plate

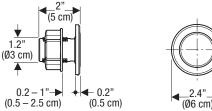
- · Wireless remote setting, operation, and monitoring via Geberit Connect smartphone app (via Bluetooth® enabled iOS or Android smartphones)
- Includes mounting frame and hardware

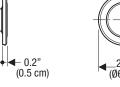
#### WARRANTY

 Electronic components: 2 years from installation

#### DIMENSIONS

#### Type 10 Dual-Flush, Furniture Installation

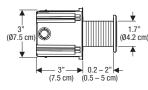




#### NOTE:

For installation in furniture with minimum cavity depth 2 in (50mm) and finished wall thickness from 1/4 in to 1 in (5 to 25mm)

#### Type 10 Dual-Flush, Concealed Installation



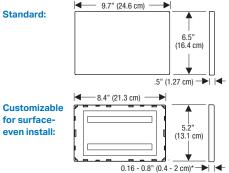




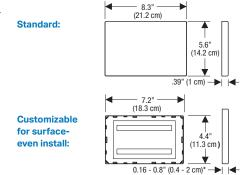
#### NOTE:

For installation in wall cavities with minimum cavity depth 3 in (75mm) and finished wall thickness up to 2 in (50mm) with 2 cladding layers





#### Omega Cover Plate for use with flush buttons



\*NOTE: Customizable surface-even cover plate accepts typical wallcovering materials to disguise the service opening. Minimum finished wall is ≥3/4" (1.8 cm) plus cover thickness up to a maximum of 2" (5 cm) total.

Products marked with 🛃 comply with the American Disabilities Act (ADA) when installed per the requirements of the latest ADA Accessibility Guidelines (ADAAG) and/or ICC/ANSI A117.1.



## ARCHITECT/ENGINEER APPROVAL

Quantity:

Job Name:

Date:

Model Specified:

Variations Specified:

Customer/Wholesaler:

Contractor:

Architect:

# GEBERIT

## GEBERIT TYPE 10 REMOTE IR BUTTON FLUSH CONTROLS For Sigma and Omega Concealed Tanks, 2x6 Installations

### Type10 IR button

0.8	Mains 12V, Brushed Stainless	115.936.SN.6
	Mains 12V, Matte black	115.936.14.6
	Required Transformer with 12 VDC output for AC powered hands-free actuator (order separately)	115.861.00.6
	Optional accessory 1.8m cable power supply 12V (extension)	244.094.00.1
1918»	Battery 3V, Brushed Stainless	115.937.SN.6
	Battery 3V, Matte black	115.937.14.6

Refer to individual actuator spec sheets for more information.

#### Type10 IR button 🙆

Omega 2x6 Installation			
	Mains 12V, Brushed Stainless	115.956.SN.6	
	Mains 12V, Matte black	115.956.14.6	
	Required Transformer with 12 VDC output for AC powered hands-free actuator (order separately)	115.861.00.6	
	Optional accessory 1.8m cable power supply 12V (extension)	244.094.00.1	

Can be combined with actuator plates Omega20 to Omega60 or Geberit cover plates. Refer to individual actuator spec sheets for more information.

#### **Cover Plates for use with flush buttons**

			Installation System		
Style	Material	Finish	Sigma 2x6	Sigma 2x4	Omega 2x6
	Glass	White	115.766.Sl.1	115.766.SI.1	115.082.SI.1
	Stainless	Brushed Stainless Steel Vandal Resistant	115.764.FW.1	115.764.FW.1	—
		Customizable	115.766.00.1	115.766.00.1	115.082.00.1
	Plastic	Alpine White	115.768.11.1	115.768.11.1	_
		Polished Chrome	115.768.21.1	115.768.21.1	_
		Matte Chrome	115.768.46.1	115.768.46.1	_

## Surface-even Cover Plates for Sigma Concealed Tank, 2x6 Installation, for use with Flush Buttons

 Plastic	Customizable mechansim †	115.696.00.1
Stainless	Pre-made Cover, White, Matte White Accent NEW!	CR115-6111
	Pre-made Cover, Matte Black Coated, Black Accent NEW!	CR115-6161
	Pre-made Cover, Brushed Stainless Steel <b>NEW!</b> Optional pre-made accessory in combination with 115.696.00.1 See any remote button spec sheet for details	CR115-6FW1
	Rough-in set	243.168.00.1
 Plastic	Customizable mechanism with frame †	115.697.00.1
	Rough-in set (REQUIRED accessory, purchase with one of above)	243.168.00.1

#### Surface-even Cover Plates for use with flush buttons<sup>†</sup>

Rough-in	Customizable + rough-in kit	115.696.00.1 + 243.168.00.1	115.696.00.1	115.087.00.1
	Customizable with	115.697.00.1 +	115.697.00.1	115.088.00.1
	frame + rough-in kit	243.168.00.1		

† For tile, stone or other hard surface walls only!



Products marked with this symbol are compatible with the Geberit Control App. See note on the last page.

2



## GEBERIT TYPE 10 REMOTE IR BUTTON FLUSH CONTROLS For Sigma and Omega Concealed Tanks, 2x6 Installations

#### APPLICATION

- For remotely mounted touchless or manual flush actuation of dual-flush of Geberit concealed tanks
- For installation in Sigma and Omega concealed tanks 2x6 (12 cm)
- For use in new construction or to retrofit existing installations
- For releasing a single or dual flush via the actuator plate (sold separately)
- For installation in wall cavities with minimum cavity depth 3 in (75mm) and finished wall thickness up to 2 in (50mm) with 2 cladding layers
- For installation in furniture with minimum cavity depth 2 in (50mm) and finished wall thickness from 1/4 in to 1 in (5 to 25mm)

#### **TECHNICAL SPECIFICATIONS**

- Automatic interval (hygiene) flush: every 72h after power up (factory setting)
- Interval flush range: 1-168 hours
- Interval flush time: 1-200 sec
- Interval flush time (factory): 5 sec
- Protection degree: IP45
- Mains AC Nominal voltage: 85-240 V AC Operating voltage: 12 V DC
- Battery
- Operating voltage: 3 V DC
- Power consumption =< 4W
- Standby power consumption = 0.15 W
- For mains power, current draw is less than 1 amps. Recommended minimum wire size AWG 20 or as required by local code.

### SCOPE OF SUPPLY

- MAINS
- Infrared button with 79 in (2m) connection cable
- Flush-mounting box
- Counternut
- Conduit pipe, length 67 in (1.7 m)
- Support block with servomotor and lifting device, premounted
- Electrical control
- 120 V 60 Hz or 230 V 50 Hz providing 12 VDC transformer not included. Required accessory 115.861.00.6.

#### BATTERY

- Infrared button with 79 in (2m) connection cable
- Flush-mounting box
- Counternut
- Conduit pipe, length 67 in (1.7 m)
- Mounting frame with battery compartment, premounted
- Protection plate
- Support block with servomotor and lifting device, premounted
- Electrical control
- 2 alkaline manganese batteries LR20, each 1.5 V

#### SIGMA

Can be combined with actuator plates Sigma01 to Sigma60 or Geberit cover plates. Refer to individual actuator spec sheets for more information. (not included)

#### OMEGA


Can be combined with actuator plates Omega20 to Omega30 or Geberit cover plates. Refer to individual actuator spec sheets for more information. (not included)

#### COMMUNICATION

- Device settings and operation with iOS or Android smart phones via integrated Bluetooth® interface
- Compatible with Geberit Control App
- Service agreement required to enable app feautures
- Operation is independent of app enablement, i.e. app signup not required

#### FEATURES

- Interval (hygiene) flush preset and adjustable to purge lines and prevent stagnation and contamination in plumbing dead legs or lightly used rooms or facilities. For example: hotel rooms, weekend homes.
- Retrofitable to existing Geberit Sigma12cm (2x6) and Omega12cm (2x6) concealed tanks without tearing down walls
- Can be combined with any single or dualflush Geberit manual actuator plate
  Sigma01 to Sigma60, Omega20 to
  Omega60, or cover plate
- Low noise servo motor actuates existing gravity flush valve. Motor auto-calibrates to adjust for installation tolerances
- Pre-installed electrical connectors with cross-polarity protection (one-way connection)
- Battery change can be performed without turning off water
- No mains power in tank, only low voltage



P 847-803-7777 F 847-849-1845

www.geberit.us



